

# Investigation of acidic properties of 2-ethoxy-6-(3-substitue-4,5-dihydro-1*H*-1,2,4-triazol-5-one-4-yl-azomethine)-phenyl benzoates

Haydar Yüksek<sup>1\*</sup>, Faruk Kardaş<sup>2</sup>, Sevda Manap<sup>1</sup>, Gül Özdemir<sup>1</sup>

<sup>1</sup> Kafkas University, Faculty of Science & Letters, Department of Chemistry, 36100, Kars, Turkey
<sup>2</sup> Erzincan University, Faculty of Education, Department of Science Education, 24002, Erzincan, Turkey

### Abstract

In this study, to determine the  $pK_a$  values of 2-ethoxy-6-(3-substitue-4,5-dihydro-1*H*-1,2,4-triazol-5-one-4-yl-azomethine)-phenyl benzoates (**1-9**) were titrated potentiometrically with tetrabutylammonium hydroxide in four non-aqueous solvents such as isopropyl alcohol, *tert*-butyl alcohol, acetone and *N*,*N*-dimethylformamide (DMF), and graphs were drawn for all cases. In addition, the effects of solvents and molecular structure upon acidity compounds **1-9** were also determined and discussed. The half-neutralization potential values and the corresponding  $pK_a$  values were determined by the half neutralization method.

Keywords: 1,2,4-triazole, Schiff base, acidic properties, HNP, potentiometric titrations, pKa

### 1. Introduction

Biological activities of 1,2,4-triazole and 4,5-dihydro-1*H*-1,2,4-triazol-5-one derivatives such as antifungal, antimicrobial, hypoglycemic, antihypertensive, analgesic, antiviral, anti-inflammatory, antitumor, antioxidant, and anti-HIV properties are well known [1-13]. Several reports explaining the synthesis of some *N*-arylidenamino-4,5-dihydro-1*H*-1,2,4-triazol-5one derivatives have been published [8-13].

Although water is an extraordinarily versatile solvent in which to carry out acid-base titrations, there are occasions when a nonaqueous solvent may be necessary or preferred, such as when the reagent is not watersoluble, and the neutralization reactions are not sufficiently complete in water. The completeness of a neutralization reaction depends, in part, on the acid or base strength of the analyte. But Bronsted and Lowry have made it clear that the observed acidity or basicity depends on the solvent because it is participating in the ionization [14]. There are two major factors such as solvent and structural effects influencing the acidity or basicity of a molecule. An acid or base too weak to titrate in water sometimes can be titrated in a non-aqueous solvent, where its observed acidity is greater [15-17].

Acidity measurements of organic compounds have carried out end of the 19th century when the first  $pK_a$ 

**Citation:** H. Yüksek, F. Kardaş, S. Manap, G. Özdemir, Investigation of acidic properties of 2-ethoxy-6-(3-substitue-4,5-dihydro-1*H*-1,2,4-triazol-5-one-4-yl-azomethine)-phenyl benzoates, Turk J Anal Chem, 3(2), 2021, 39-44.

bttps://doi.org/10.51435/turkjac.940613

was measured. Since then, a large of data on the acidities of many solvents have been reported [18-21]. The measurements have mostly been made for polar solvents. Generally, water as a polar solvent has been used in these studies. Also, data have been reported for alcohols and dipolar aprotic solvents [22]. It is known that 1,2,4-triazole and 4,5-dihydro-1H-1,2,4-triazol-5-one rings possess weak acidic properties so that some 1,2,4triazole and 4,5-dihydro-1H-1,2,4-triazol-5-one derivatives were titrated potentiometrically with tetrabutylammonium hydroxide in non-aqueous solvents. So, the  $pK_a$  values of the compounds were determined [9,10,17,22-29].

Determination of  $pK_a$  values of the active constituent of some pharmaceutical preparations is critical since the distribution, transport behavior, bonding to receptors, and contributions to the metabolic behavior of the active constituent molecules depend on the ionization constant [30-32].

The protonation constants of weak acidic compounds can be found by a number of different methods like potentiometric, chromatographic, electrophoretic methods [33]. In the present study, the  $pK_a$  values of some 1,2,4-triazole derivatives in non-aqueous media by using potentiometric measurements are found. These

Accepted: November 11, 2021

<sup>\*</sup>Author of correspondence: hhigh61@gmail.com Tel: +90 (474) 225 11 50 → 3074 Fax +90 (474) 225 11 79 Received: May 21, 2021

4,5-dihydro-1H-1,2,4-triazol-5-one derivatives have been prepared according to the reported reference in the literature [34].

# 2. Experimental

## 2.1. Chemistry

2-Ethoxy-6-(3-substitue-4,5-dihydro-1H-1,2,4-triazol-5one-4-yl-azomethine)-phenyl benzoates (1-9) used in this study were prepared from the reactions of the corresponding 3-alkyl(aryl)-4-amino-4,5-dihydro-1H-1,2,4-triazol-5-ones with 2-benzoxy-3-ethoxybenzaldehyde as described in the literature [34]. Nine different 4,5-dihydro-1H-1,2,4-triazole derivatives [2-Ethoxy-6-(3-methyl-4,5-dihydro-1H-1,2,4-triazol-5-one-4-yl-azomethine)-phenyl benzoate (1), 2-Ethoxy-6-(3ethyl-4,5-dihydro-1H-1,2,4-triazol-5-one-4-ylazomethine)-phenyl benzoate (2), 2-Ethoxy-6-[3-(npropyl)-4,5-dihydro-1H-1,2,4-triazol-5-one-4-ylazomethine]-phenyl benzoate (3), 2-Ethoxy-6-(3-benzyl-4,5-dihydro-1H-1,2,4-triazol-5-one-4-yl-azomethine)phenyl benzoate (4), 2-Ethoxy-6-[3-(p-methylbenzyl)-4,5-dihydro-1H-1,2,4-triazol-5-one-4-yl-azomethine]phenyl benzoate (5), 2-Ethoxy-6-[3-(p-methoxybenzyl)-4,5-dihydro-1H-1,2,4-triazol-5-one-4-yl-azomethine]phenyl benzoate (6), 2-Ethoxy-6-[3-(p-chlorobenzyl)-4,5dihydro-1H-1,2,4-triazol-5-one-4-yl-azomethine]-phenyl benzoate (7), 2-Ethoxy-6-[3-(m-chlorobenzyl)-4,5dihydro-1H-1,2,4-triazol-5-one-4-yl-azomethine]-phenyl benzoate (8) and 2-Ethoxy-6-(3-phenyl-4,5-dihydro-1H-1,2,4-triazol-5-one-4-yl-azomethine)-phenyl benzoate (9)] were titrated with tetrabutylammonium hydroxide (TBAH) in four non-aqueous solvents (isopropyl alcohol, *N,N*-dimethylformamide *tert*-butyl alcohol, and acetone).

### 2.2. Potentiometric Titrations

For potentiometric titrations, an Orion 720A model pH ion meter equipped with a combined pH electrode (Ingold) and indicator electrode were employed. A 25 mL beaker, a magnetic stirrer, and a semi-micro burette were used in titrations. The pH meter was calibrated according to the instructions supplied by the manufacturers of the device before potentiometric titrations. In titrations, the titrant was added in increments of 0.05 mL then each stable reading and mV value were documented.

The used chemicals were supplied from Fluka and Merck. Purificated isopropyl alcohol was used to prepare a 0.05 N tetrabutylammonium hydroxide. 0.05 N tetrabutylammonium hydroxide in isopropyl alcohol was employed in potentiometric titrations. This solution was prepared from 0.1 N tetrabutylammonium hydroxide (TBAH) by dilution. The 0.05 M solution of TBAH in isopropyl alcohol as the titrant was used in the titration of acids. The half-neutralization potentials and the corresponding  $pK_a$  values of the compounds were determined from the potentiometric titrations with 0.05 M tetrabutylammonium hydroxide in isopropyl alcohol, *tert*-butyl alcohol, *N*,*N*-dimethylformamide, and acetone. The mV values that were determined with the pH-meter.

The half neutralization potential (HNP) values and the found  $pK_a$  values of the compounds are given in Table 1. The half-neutralization potential (HNP) values were calculated by drawing the mV-mL (TBAH) graphic. From the titration curves, the HNP values were found and the corresponding  $pK_a$  values were calculated [28,35].

## 3. Results and discussion

study, compounds **1-9** were titrated In this potentiometrically with TBAH in four non-aqueous solvents such as isopropyl alcohol (ε=17.9), tert-butyl alcohol (ε=12), acetone (ε=20.7) and N,Ndimethylformamide (ε=36.7). The mV values found in each titration were plotted against added 0.05 M TBAH volumes (mL) and potentiometric titration curves were obtained for all the experiments. From the titration curves, the HNP values were determined, and the corresponding  $pK_a$  values were founded.

The pH of weak acids can be calculated using Equation 1.

$$pH = pKa + \log[A] / [HA] \tag{1}$$

At the half-neutralization points,  $pH = pK_a$  when [A<sup>·</sup>] is equal to [HA]. Therefore, the pH values at the half-neutralization points were stated as  $pK_a$ .

The half-neutralization potential (HNP) values and the corresponding  $pK_a$  values of compounds **1-9**, obtained from the potentiometric titrations with 0.05 M TBAH in isopropyl alcohol, *tert*-butyl alcohol, acetone, and DMF, are given in Table **1**.

As seen in Table 1, for compounds 2 and 9 in *tert*butyl alcohol, compound 5 in isopropyl alcohol and compound 8 in acetone, the HNP values and the corresponding  $pK_a$  values have not been obtained.

According to dielectric constant, the acidic arrangement can be expected as follows; *N*,*N*-dimethylformamide ( $\epsilon$ =37) > acetone ( $\epsilon$ =20.6) > isopropyl alcohol ( $\epsilon$ =19.4) > *tert*-butyl alcohol ( $\epsilon$ =12) [23-28,35]. However, as seen in Table 1, the acidic arrangement for compounds 5 and 6 is: isopropyl alcohol > DMF > acetone > *tert*-butyl alcohol, for compound 1, it is: acetone > DMF > *tert*-butyl alcohol, for compound 2, it

is: isopropyl alcohol > acetone > DMF, for compound **3**, it is: DMF > isopropyl alcohol > *tert*-butyl alcohol > acetone, for compound **4**, it is: *tert*-butyl alcohol > DMF > isopropyl alcohol > acetone, for compound **7**, it is: acetone > isopropyl alcohol > *tert*-butyl alcohol > DMF, for compound **8**, it is: isopropyl alcohol > DMF > *tert*butyl alcohol, and for compound **9**, it is: DMF > isopropyl alcohol > acetone.

Table 1. The HNP and the corresponding  $pK_a$  values of compounds 1-9 in isopropyl alcohol, tert-butyl alcohol, DMF and acetone at 25  $^\circ C$ 

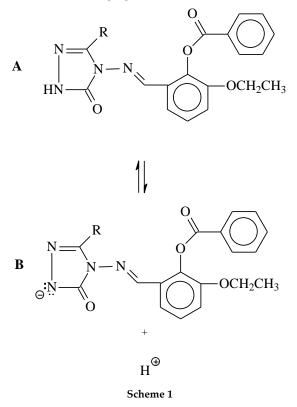
Compound No	DMF		Acetone		tert-Butyl alcohol		Isopropyl alcohol	
	HNP (mV)	pK <sub>a</sub>	HNP (mV)	pK₁	HNP (mV)	pK₁	HNP (mV)	pK₁
1	-342	15.15	-316	14.12	-378	14.12	-	-
2	-361	15.66	-325	14.37	-365	15.05	-276	12.48
3	-172	11.08	-416	16.93	-340	14.32	-321	14.69
4	-372	15.88	-411	16.66	-193	8.14	-409	16.90
5	-267	13.35	-	-	-357	11.82	-211	11.93
6	-304	14.35	-446	17.30	-503	18.84	-	-
7	-324	14.85	-154	11.20	-229	12.10	-	-
8	-364	15.54	-	-	-409	16.22	-327	14.57
9	-267	13.22	-568	19.67	-	-	-393	16.07

In isopropyl alcohol, compounds **2**, **5**, **6**, and **8**, in acetone compounds **1** and **7**, in DMF compounds **3** and **9**, in *tert*-butyl alcohol, compound **4** show the strongest acidic properties. On the other hand, in *tert*-butyl alcohol, compounds **1**, **5**, **6**, and **8**, **in** acetone, compounds **3**, **4**, and **9**, **in** DMF, compounds **2** and **7**, show the weakest acidic properties. This situation may be attributed to the hydrogen bonding between the negative ions (**B**) formed and the solvent molecules in the amphiprotic neutral solvents [23,35-39] (Scheme **1**).

In addition, acidity is determined in each solvent and is observed in the following order: 7 > 5 > 6 > 2 > 3 > 8 > 9> 4 in isopropyl alcohol, 4 > 7 > 3 > 5 > 1 > 8 > 6 in *tert*butyl alcohol, 3 > 5 = 9 > 6 > 7 > 1 > 2 > 8 > 4 in DMF and 7 > 1 > 2 > 5 > 4 > 3 > 6 > 9 in acetone. According to these results, compound 7 in isopropyl alcohol and acetone, compound 4 in *tert*-butyl alcohol and compound 3 in DMF showed the strongest acidic properties; compound 4 in isopropyl alcohol and DMF, 6 in *tert*-butyl alcohol and compound 9 in acetone showed the weakest acidic properties [35].

The acidity of a compound alters according to some factors. The two most significant factors are solvent effects and molecular structure of the compound [9,10,12,15-17,22-27,36-40]. Table 1 shows that the HNP values and the corresponding  $pK_a$  values determined by the potentiometric titrations alter depending on the non-aqueous solvents in which the titration took place. Also,

it is seen from Table 1 that the molecular structure of the compounds affects the HNP values as well as the corresponding  $pK_a$  values. Namely, the HNP values and corresponding  $pK_a$  values are related to the substituents linked to C-3 in 4,5-dihydro-1*H*-1,2,4-triazol-5-one ring for the same solvent [40].



The potentiometric titration curves of compounds **1**-**9** solutions titrated with 0.05 M TBAH in isopropyl alcohol, *tert*-butyl alcohol, *N*,*N*-dimethylformamide, and acetone are given in Figure **1-9**. The mV values were plotted versus the added TBAH volumes (mL), and thus potentiometric titration curves were obtained for all the experiments. From these curves, the HNP values were determined and the corresponding  $pK_a$  values were calculated.

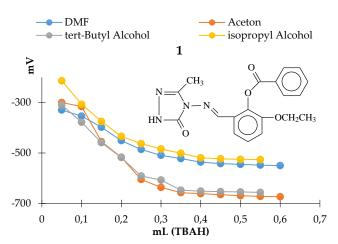
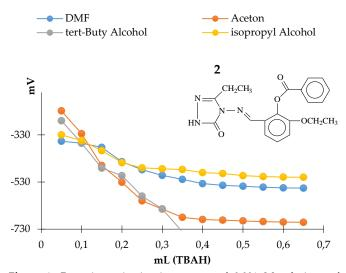
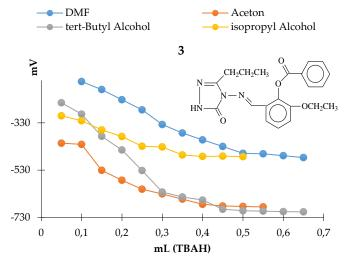


Figure 1. Potentiometric titration curves of 0.001 M solutions of compound 1 titrated with 0.05 M TBAH



**Figure 2.** Potentiometric titration curves of 0.001 M solutions of compound **2** titrated with 0.05 M TBAH



**Figure 3.** Potentiometric titration curves of 0.001 M solutions of compound **3** titrated with 0.05 M TBAH

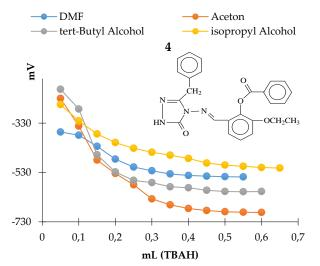


Figure 4. Potentiometric titration curves of 0.001 M solutions of compound 4 titrated with 0.05 M TBAH

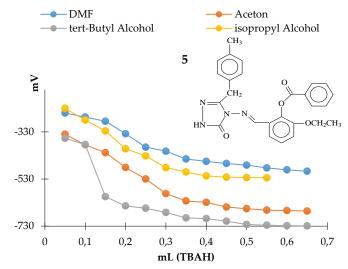


Figure 5. Potentiometric titration curves of 0.001 M solutions of compound 5 titrated with 0.05 M TBAH

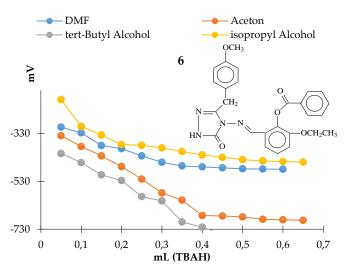
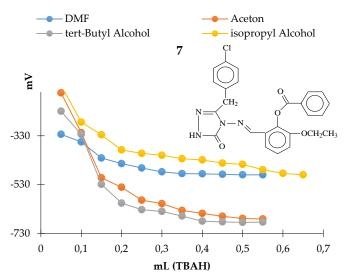
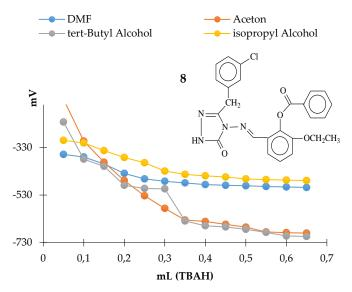


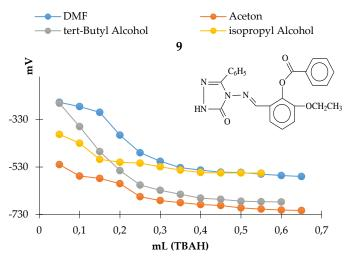
Figure 6. Potentiometric titration curves of 0.001 M solutions of compound 6 titrated with 0.05 M TBAH



**Figure 7.** Potentiometric titration curves of 0.001 M solutions of compound 7 titrated with 0.05 M TBAH



**Figure 8.** Potentiometric titration curves of 0.001 M solutions of compound 8 titrated with 0.05 M TBAH



**Figure 9.** Potentiometric titration curves of 0.001 M solutions of compound **9** titrated with 0.05 M TBAH

#### Acknowledgements

This work was supported by the Scientific Research Projects Coordination Unit of Kafkas University (Project Number: 2011-FEF-31).

#### References

- A. Uzgören-Baran, B.C. Tel, D. Sargöl, E.I. Öztürk, I. Kazkayas, G. Okay, M. Ertan, B. Tozkoporan, Thiazolo[3,2-b]-1,2,4-triazole-5(6H)-one substituted with ibuprofen: Novel non-steroidal antiinflammatory agents with favorable gastrointestinal tolerance. Eur J Med Chem, 57, 2012, 398–406.
- [2] N. Chidananda, B. Poojary, V. Sumangala, N.S. Kumari, P. Shetty, T. Arulmoli, Facile synthesis, characterization and pharmacological activities of 3,6-disubstituted 1,2,4-triazolo[3,4b][1,3,4]thiadiazoles and 5,6-dihydro-3,6-disubstituted-1,2,4triazolo[3,4-b][1,3,4]thiadiazoles, Eur J Med Chem, 51, 2012, 124– 136.
- [3] M.A. Henen, S.A.A. El Bialy, F.E. Goda, M.N.A. Nasr, H.M. Eisa, [1,2,4]Triazolo[4,3-a]quinoxaline: Synthesis, antiviral, and antimicrobial activities. Med Chem Res, 21, 2012, 2368–2378.

- [4] N. Demirbaş, R. Uğurluoğlu, Synthesis and antitumor activities of some new 4-(1-naphthylidenamino)- and 4-(1naphthylmethylamino)-1,2,4-triazol-5-one derivatives, Turk J Chem, 28, 2004, 679-690.
- [5] Z. Li, Y. Cao, P. Zhan, C. Pannecouque, J. Balzarini, E De. Clercq, Synthesis and anti-HIV evaluation of novel 1,2,4-triazole derivatives as potential non-nucleoside HIV-1 reverse transcriptase inhibitors, Lett Drug Des Discov, 10, 2013, 27–34.
- [6] K.A. Ali, E.A. Ragab, T.A. Farghaly, M.M. Abdalla, Synthesis of new functionalized 3-substituted [1,2,4]triazolo [4,3-a]pyrimidine derivatives: potential antihypertensive agents. Acta Pol Pharm, 68, 2011, 237–47.
- [7] H. Yüksek, A. Demirbaş, A. İkizler, C.B. Johansson, C. Çelik, A.A. İkizler, Synthesis and antibacterial activities of some 4,5-dihydro-1*H*-1,2,4-triazol-5-ones, Arzneim-Forsch/Drug Res, 47, 1997, 405-409.
- [8] H. Yüksek, O. Akyıldırım, M.L. Yola, Ö. Gürsoy-Kol, M. Çelebier, D. Kart, Synthesis, in vitro antimicrobial and antioxidant activities of some new 4,5-dihydro-1*H*-1,2,4-triazol-5-one derivatives", Arch Pharm, 346 (6), 2013, 470-480.
- [9] O. Aktas-Yokus, H. Yuksek, O. Gursoy-Kol, S. Alpay-Karaoglu, Synthesis and biological evaluation of new 1,2,4-triazole derivatives with their potentiometric titrations, Med Chem Res, 24, 2015, 2813–2824.
- [10] O. Aktaş-Yokuş, H. Yüksek, S. Manap, F. Aytemiz, M. Alkan, M. Beytur, O. Gürsoy-Kol, In-vitro biological activity of some new 1,2,4-triazole derivatives with their potentiometric titrations, Bul Chem Commun, 49, 2017, 98-106.
- [11] E. Çiftçi, M. Beytur, M. Calapoğlu, Ö. Gürsoy Kol, M. Alkan, V.A. Toğay, S. Manap, H. Yüksek, Synthesis, characterization, antioxidant and antimicrobial activities and DNA damage of some novel 2-[3-alkyl (aryl)-4,5-dihydro-1H-1,2,4-triazol-5-one-4yl]-phenoxyacetic acids in Human Lymphocytes, Res J Pharm Biol Chem Sci, 9, 2018, 1760-1771.
- [12] H. Yüksek, G. Özdemir, Ö. Gürsoy Kol, S., Manap, S. Buluttekin, S. Gökçe, M. Alkan, Synthesis, in vitro antioxidant and antimicrobial activities of some new 2-(3-alkyl/aryl-4,5-dihydro-1*H*-1,2,4-triazol-5-on-4-yl-azomethine)-phenyl benzenesulfonate derivatives, J Chem Soc Pakistan, 42, 2020, 624-633.
- [13] S. Boy, F. Türkan, M. Beytur, A. Aras, O. Akyıldırım, H. Sedef Karaman, H. Yüksek, Synthesis, design, and assessment of novel morpholine-derived Mannich bases as multifunctional agents for the potential enzyme inhibitory properties including docking study, Bioorg Chem, 107, 2021, 104524.
- [14] L.G. Hargis, Analytical Chemistry Principles and Techniques, Prentice-Hall Inc., New Jersey, 1988.
- [15] T. Gündüz, E. Kılıç, V. Ertüzün and G. Çetinel, Titrations in nonaqueous media. Part V. Acid-base behaviour of substituted 2amino-3-cyanofurans, 2-amino-3-cyanothiophenes and 2-amino-3-cyanopyrrole and their Schiff bases with salicylaldehyde and 2hydroxy-1-naphthaldehyde, Analyst, 111, 1986, 1439-1442.
- [16] T. Gündüz, N. Gündüz, E. Kılıç, P. Gürkan, Titrations in nonaqueous media. Part VI. Effects of substituents on basicity or acidity of *N*-salicylidene-2-hydroxyaniline, Analyst, 112, 1987, 1057-1061.
- [17] A. Arslantaş, H. Yüksek, Ö. Gürsoy-Kol, Z. Ocak, Z. Tomruk, M. Calapoğlu, In-vitro antioxidant evaluation and DNA intercation of some novel 4,5-dihydro-1*H*-1,2,4-triazol-5-one derivatives, Asian J Chem, 24, 2012, 3327-3334.
- [18] G. Kortüm, W. Vogel, K. Andrussow, Dissociation Constants of Organic Acids in Aqueous Solution, Plenum Press, New York, 1961, P. 79.
- [19] V.A. Palm, Tables of Rate and Equilibrium Constants of Heterolytic Organic Reactions, Viniti, Moscow, 1976, P. 20.
- [20] K. Izutsu, Acid-base Dissociation Constants in Dipolar Aprotic Solvents, IUPAC Chemical Data Series, Blackwells Scientific, Oxford, 1990, P. 38.

- [21] F.G. Bordwell, Equilibrium acidities in dimethyl sulfoxide solution, Acc. Chem. Res, 21, 1988, 456–463.
- [22] F. İslamoğlu, H. Yüksek, M. Özdemir, Acidic properties of some 1,2,4-triazole derivatives in non-aqueous media, Der Chem Sin, 2(3), 2011, 117-124.
- [23] H. Yüksek, Z. Ocak, M. Özdemir, M. Ocak, M. Bekar, M. Aksoy, A Study on novel 4-heteroarylidenamino-4,5-dihydro-1*H*-1,2,4triazol-5-ones, Indian J Heterocy Ch, 13, 2003, 49-52.
- [24] H. Yüksek, Ş. Bahçeci, Z. Ocak, M. Alkan, B. Ermiş, T. Mutlu, M. Ocak, Synthesis of some 4,5-dihydro-1*H*-1,2,4-triazol-5-ones, Indian J Heterocy Ch, 13, 2004, 369-372.
- [25] H. Yüksek, O. Üçüncü, M. Alkan, Z. Ocak, Ş. Bahçeci, Nonaqueous medium titrations of some new 4-benzylidenamino-4,5dihydro-1*H*-1,2,4-triazol-5-one derivatives, Molecules, 10, 2005, 961-970.
- [26] M. Alkan, H. Yüksek, Ö. Gürsoy-Kol, M. Calapoğlu, Synthesis, acidic and antioxidant properties of some novel 3,4-disubstituted-4,5-dihydro-1*H*-1,2,4-triazol-5-one derivatives, Molecules, 13, 2008,107-121.
- [27] H. Yüksek, Ö. Gürsoy-Kol, Preparation, characterization and potentiometric titrations of some new di-[3-(3-alkyl/aryl-4,5dihydro-1*H*-1,2,4-triazol-5-one-4-yl)-azomethinphenyl] isophtalate /terephtalate derivatives, Turk J Chem, 32, 2008, 773-784.
- [28] Ö. Gürsoy-Kol, H. Yüksek, F. İslamoğlu, In vitro antioxidant and acidic properties of novel 4-(5-methyl-2-thienylmethyleneamino)-4,5-dihydro-1*H*-1,2,4-triazol-5-one derivatives. Synthesis and characterization, Rev de Chim, 63, 2012, 1103-1111.
- [29] H. Yüksek, Ö. Aktaş-Yokuş, Ö. Gürsoy-Kol, Ş. Alpay-Karaoğlu, In vitro biological activity of some new 1,2,4-triazole derivatives with their potentiometric titrations, Indian J of Chem B, 56B, 2017, 567-577.
- [30] A.E. Putun, G. Bereket, E. Keskin, Potentiometric titrations of some 2-substituted 5-nitrobenzimidazole derivatives in nonaqueous solvent, J Chem Eng Data, 40, 1995, 221–224.
- [31] P.A. Frey, F.C. Kokesh, F.H. Westheimer, A reporter group at active site of acetoacetate decarboxylase. I. Ionization constant of the nitrophenol, J Am Chem Soc, 93, 1971, 7266–7269.
- [32] A. Demirbaş, I. Kula, Y. Erdoğan, A. Aslan, N. Yaylı, S. Karslıoğlu, Non-aqeous medium titration of some acidic compounds, Energy Educ Sci Tech, 1, 1998, 13–16.
- [33] G. Pekcan, A.H. Aktaş, Spectrophotometric determination of pK(a) values for some benzoic acid compounds in acetonitrilewater mixtures, Asian J Chem, 18, 2006, 2168-2178.
- [34] F. Kardaş, Ö. Gürsoy-Kol, M. Beytur, M. Alkan, H. Yüksek, Synthesis and In vitro antimicrobial properties of some new 4-(2benzoxy-3-ethoxy)-benzylidenamino-4,5-dihydro-1*H*-1,2,4triazol-5-one derivatives, Int Res J Pure Appl Chem, 15(2), 2017, 1-9.
- [35] Ö. Gürsoy-Kol, H. Yüksek, F. İslamoğlu, Synthesis and in vitro antioxidant activities of novel 4-(3-methyl-2-thienylmethyleneamino)-4,5-dihydro-1H-1,2,4-triazol-5-one derivatives with their acidic properties, J Chem Soc Pakistan, 35(4), 2013, 1179-1190.
- [36] H. Yüksek, M. Alkan, Z. Ocak, Ş. Bahçeci, M. Ocak, M. Özdemir, Synthesis and acidic properties of some new potential biologically active 4-acylamino-4,5-dihydro-1*H*-1,2,4-triazol-5one derivatives, Indian J of Chem, 43B, 2004, 1527-1531.
- [37] H. Yüksek, M. Küçük, M. Alkan, Ş. Bahçeci, S. Kolaylı, Z. Ocak, U. Ocak, E. Şahinbaş, M. Ocak, Synthesis and antioxidant activities of some new 4-(4-hydroxybenzylidenamino)-4,5-dihydro-1*H*-1,2,4-triazol-5-one derivatives with their acidic properties, Asian J Chem, 18, 2006, 539-550.
- [38] H. Yüksek, M. Alkan, I. Çakmak, Z. Ocak, Ş. Bahçeci, M. Calapoğlu, M. Elmastaş, A. Kolomuç, H. Aksu, Preparation, GIAO NMR calculations and acidic properties of some novel 4,5-dihydro-1*H*-1,2,4-triazol-5-one derivatives with their antioxidant activities, Int J Mol Sci, 9, 2008, 12-32.

- [39] Ö. Gürsoy Kol, H. Yüksek, Synthesis and In-vitro antioxidant evaluation of some novel 4,5-dihydro-1*H*-1,2,4-triazol-5-one derivatives, E-J Chem, 7(1), 2010, 123-136.
- [40] Ş. Bahçeci, H. Yüksek, Z. Ocak, C. Köksal, M. Özdemir, Synthesis and non-aqueous medium titrations of some new 4,5-dihydro-1*H*-1,2,4-triazol-5-one derivatives, Acta Chim Slov, 49, 2002, 783-794.