Formaldehyde Emission in Different Positions of Wood-Based Boards Used in Interior Architecture

Kemal Yıldırım¹ 🝺, Hamza Çınar¹ 跑, Haldun Ender Erdem² 🕩

¹ Prof. Dr., Gazi University, Faculty of Technology, Dept. of Woodworking Industrial Engineering, Ankara, Türkiye. ² Lecturer, Kırıkkale University, Vocational School, Interior Design Program, Kırıkkale, Türkiye.

Abstract

This research focuses on determining the effects on the formaldehyde emission (FE) of the middle and edge parts of two different wood-based boards (WBBs) consisting of medium density fiberboard (MDF) and particleboard (PB), which are widely used in interior architecture. Samples with the thicknesses of 18 mm were analyzed for FE at a temperature of 20 °C and 65% relative moisture content for 1, 2 and 3 hours after manufacture. In the PB samples, the highest value of FE (0.4119 ppm) was determined in the samples obtained from the center while the lowest emission value (0.0875) was observed in the samples obtained from the edge. In the MDF samples, the highest value of FE (0.3012 ppm) was determined in the samples from the edge. The PBs have a higher environmental impact (0.2497 ppm) than the MDFs (0.2454 ppm). For distances to minimum values (0.10 ppm), while the furthest value for the central samples of PB was 311%, the closest value for the edge samples of PB was -12.5%.

Keywords: Formaldehyde Emission, Furniture, Interior Architecture, VOC, Wood-Based Boards.

Corresponding Author: kemaly@gazi.edu.tr Received: 17.08.2022 - Accepted: 30.09.2022

INTRODUCTION

Interiors play a significant role in people's lives (Klepeis et al., 2000). For this reason, interior air quality is very important for people's right to live a healthy life. The World Health Organization (WHO, 2014) reports that every year, approximately 4.3 million people die as a result of internal pollutants. As argued by Zhuge et al. (2018) and Landrigan et al. (2018). The global burden of illness is significantly increased recently, Bad interior air quality can be partly attributed to organic chemicals from wood-based boards (WBBs) (Zhangcan et al., 2019). In recent years, as Cinar (2018) states, the intense demand from the construction and furniture industries has seriously affected the consumption of wood materials in the manufacture of WBBs, which are widely used in the furniture industries. The reduction of many natural resources due to global industrialization has become the driving force for product differentiation in the wood industry. Therefore, wood-based materials are widely used and preferred in the production of fixed or movable interior equipment, in the construction industry, and in repair and restoration work. In addition, increasing environmental concerns in recent years, such as public intense, pressure and tougher regulations have altered the way business is conducted. The resulting environmental pressures have a direct impact on the preferences of consumers who are aware of the growing need for sustainable furniture. Wood products industry has begun to improve the properties of products in terms of environmental processes in order to reduce negative public awareness about timber production and management. Moreover, wood-based boards (WBBs) are highly preferred in furniture production and various interior design projects due to their easy processing and dimensional stabilization properties (Zhang et al., 2018).

The rising awareness has led consumers, entrepreneurs and decision-makers to improve their sustainable environmental requirements. This situation impresses the forest products and furniture industries, including the manufacturing and environmental aspects of WBBs (Çınar et al., 2018). WBBs such as medium density fiberboard (MDF), plywood (HWPW) and particleboard (PB) are widely used in interior reinforcement elements and thin construction elements. Their usage time is also quite long (Shalbafan et al., 2016; Trianoski et al., 2017; Latorraca et al., 2009; Salthammer et al., 2010 and Tang et al., 2009). As a result, the manufacture method and stages of WBBs have become a very important issue in terms of being compatible with the environment wood based materials and products. In some studies, it is stated that organic chemicals such as phenolic compounds, organochlorins and formaldehyde (F) emitted from these products cause serious health problems on employees/users (Pearson, 1994; Yıldırım 2013; Cinar and Erdoğdu, 2018). In recent years, many scientific studies have been carried out on formaldehyde emission (FE) and gases emitted from woodbased panels. Free Formaldehydes (Fs) remaining in WBBs are the main source of interior pollution (Zhang et al., 2018). In particular, significant quantities of synthetic adhesives such as phenol (P) or urea formaldehyde (UF) are required for the production of boards. Synthetic adhesives are predominately used in the production of WBBs such as MDF, PB, plywood, and wet-process MDF. UF resin is one of the most preferred synthetic adhesives due to its high performance and low cost, which is widely used in the production of WBBs (Tang et al., 2009; Park and Kim, 2008). The biggest disadvantage of the most popular and widely used UF resin is that it contains FE.

F is defined as a distinctive, colourless, gaseous and flammable substance that exists in various forms at room temperature (Pearson, 1994). The accumulated effect of the concentration of F emitted from the interior equipment and various products can pose a serious danger to the health of people in a closed space. F

concentrations among 0.1 ppm and 0.5 ppm can cause redness and burning in the nose, eyes and throat, and some sensitive people can detect this irritation by smell (Salem and Böhm, 2013). Pearson (1994) states that FE produces irritation to the nose, eyes, skin and throat. Given the problems encountered, it often appears to be related to nosebleeds and breathing difficulties and is suspected to be carcinogenic at levels of 0.5 to 1.0 ppm. It can also cause dermatitis as a result of an allergic reaction to organic chemicals on contact (Isaksson et al., 1999). According to Schafer and Roffael (2000), F in wood varies depending on the quality of the wood and the inner layers of the pre-processing. In fact, F concentration is usually very low. Still, the actual release of F comes from the wood adhesives used during and after the production of WBBs. Several case studies on the production, environmental properties and applications of finishes of WBBs have been conducted (Rivela et al., 2006, 2007; Raffael, 2006; Wilson, 2010; González-García et al., 2009; Benotto et al., 2009; Antov et al., 2021; Silva et al., 2013, 2014; Kouchaki-Penchah et al., 2016; Saravia-Cortez et al., 2013; Nakano et al., 2018). Also, some studies focused on the environmental properties of WBBs and the investigation of various varnishes used (USEPA 1998, 2001; Brockmann et al., 1998; Kim and Kim, 2005; Cinar, 2005; Gonzalez et al., 2011; Zhongkai et al., 2012; Chuck and Jeong, 2012; Khanjanzadeh et al., 2014; Aghakhani et al., 2013). Some other studies focused on the effects of the temperature and humidity on FE (H'ng et al., 2012; Luo et al., 2005; Oliveira et al., 2017; Funk et al., 2017, Akkuş et al., 2021). The study of Cinar et al. (2018) shows that there is a strong relationship between increasing FE and increasing thickness and temperature. Furthermore, panel-processing (edge banding, covering panel surfaces, and drilling holes for hinges or handles) has a significant impact on FE (Cinar et al., 2018).

When evaluating WBBs, the literature discussed above provides a useful background on the importance of considering board manufacture, material selection, and regional characteristics. The revelation of the environmental effects of WBBs through scientific studies will be an important factor for manufacturers in developing new products from an environmentally friendly standpoint, thereby accelerating their entry into the growing green products market. Considering environmental factors at the preliminary decision stage before beginning product development and design will eliminate significant health problems that may arise later. (Cinar, 2005). In the market, WBBs are usually sold with dimensions of 210cm x 280cm or 183cm x 366cm with different thicknesses. Furniture is made with the largest dimension ranging from 60cm to 80cm in the furniture industry. The question here is to investigate the FE of WBBs after being processed in the fabrication of furniture using common dimensions. This research aims to analyse the effects of WBB types on FEs for the MDFs and PBs, which are generally used in the solid and composite wood furniture production sector in Türkiye. According to the literature discussed above, the research hypotheses developed as required by the research content are listed below.

H1: There are significant differences between formaldehyde emission measurement values between medium density fibreboard and particleboard wood-based boards.

H2: There are notable differences between formaldehyde emission measurement values for different positions of wood-based boards.

H3: Formaldehyde emission measurement values of medium density fibreboard and particleboard will vary according to the measurement time after preparation of the samples in the laboratory.

MATERIAL AND METHOD

This research determined impacts of board type, temperature and thickness on FE emission from the wood-based samples, which were prepared from different positions of MDF and PB. The obtained emissions were analysed and compared with the limited values of eco indicator as parts per million (ppm). Eco-Indicator 99 (Goedkoop and Spriensma, 2000) was used to check the quantitative data representing FE, which was measured in accordance with TS EN 717-1 (2006) by a MultiRAE multiple gas analyser.

Boards and Adhesive

Two different types of WBBs with 18 mm thickness were tested: 1) MDF, manufactured according to TS EN 622-5 (2008) and 2) PB, manufactured according to TS EN 312 (2005). UF adhesive, code 230026592, W-Leim Plus 3000, Lillestrom, Norway was used for the board production processes. These are the standard materials used in the Türkiye furniture industries. The MDFs and PBs were supplied from Türkiye's main WBB producing factories. Test samples were acquired from the boards of 210cm x 280cm x 0.18cm with respect to TS EN 326-1 (1999). The features of boards and adhesive are given in Table 1 and Table 2.

 Table 1. Main features of the boards

 Table 2. Features of the adhesive (UF)

| D o overlo | | Dimension n | nm | Weisht | D | D | | |
|------------------|-----------------|--|----------------------------------|--------------------|---|----------------------------------|--|--|
| Boards | Thickness Width | | Depth | Weight | gr Der | Density gr/cm ³ | | |
| MDF 18 | | 500 | 500 | 3620.5 | 8 | 0.7433 | | |
| PB | 18 | 500 | 500 | 2867.1 | 5 | 0.6433 | | |
| Adhesives | | Density (20 ∘C) (g/ cm ³) | Viscosity (20 ∘C mPas) | рН 20 ∘C | Amount of adhesive application (g.m ³) | Amount of solid material % | | |
| Ure-Formaldehyde | | 1.220 | 16.000 ± 3.000 | 8.0 | 180-200 | 55±1 | | |

Sample Preparation

Twenty samples were prepared from 18 mm thick MDF and PB pieces used in the experiments. Board samples were cut to 500 mm by 500 mm, weighed with a sensible scale, Precia Gravimetrics 312-6200C, in compliance with TS EN 326-1 (1999), and each sample was numbered from 1 to 20, packed with transparent nylon to prevent FE (Figure 1), and stored at the room temperature of 20°C and 65% humidity to achieve a moisture value equal to indoor physical environment conditions with respect to TS EN 2471 (2005).

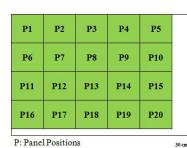




Figure 1. Number of samples at positions and keeping samples for experiment

Application of Experiment

FE measurements were taken from the newly produced MDF and PB, which were stored less than 3 days in a large-scale board manufacturing factory. These experiment samples were put into the Climatic Test Cabinet TK600NUVE (2012) at 20°C and 65% humidity and their corresponding FE values were calculated by a gas analyser at 1, 2, and 3 hour intervals. The experiment samples were

prepared from the boards supplied directly from the factory in accordance with EN 13986 (ECS, 2015) and test method TS EN 717-1 (2006). The climatic test cabinet and the multi-RAE multi-gas analyser are given in Figures 2ab.



a. Climatic Test Cabinet



b. Multi-RAE Multiple Gas Analyzer

Statistical Analysis

The data obtained from the F measurements are presented in summary to determine the effects of FE on unprocessed and processed wood-based boards, as well as to compare the findings scientifically and make them more understandable. The measurements of the FE in different positions of the WBBs (MDF and PB) were identified as dependent variables (Table 4), whereas, the exposure time of the WBB within the test cabinet and the selected board position were defined as independent variables. Subsequently, single variance analysis (ANOVA) was used in order to examine the impacts of board positions (Figure 4) and time (1st, 2nd and 3rd hours) on the release of the FE in the WBBs. The mean values were determined to be important in the variance analysis and the results were presented in a graph.

RESULTS

The reliability of the "dependent variables" covering FE values at different positions of WBBs was analysed using Cronbach's Alpha reliability test. Cronbach's Alpha estimates of inner consistency for the two scales, as well as the FE values in Table 4, were as follows: MDF: 0.989 and PB: 0.993 (Table 3). In previous articles by Cronbach (1951) and Panayides (2013), it was clearly expressed that alpha reliability coefficients for all items (1st, 2nd and 3rd hour interval measurements) could be accepted as 'reliable' if they were above 0.70. Thus, this scale may be considered to be good reliable. Reliability analysis results of the variables for FE on WBBs are given in Table 3.

| Boards | Scale Items | Item Reliability | Scale Reliability |
|--------|----------------------|------------------|-------------------|
| | 1 st hour | 0.984 | |
| MDF | 2 nd hour | 0.980 | 0.989 |
| | 3 rd hour | 0.988 | • |
| | 1 st hour | 0.992 | |
| РВ | 2 nd hour | 0.986 | 0.993 |
| | 3 rd hour | 0.992 | • |

Notes: MDF: Medium Density Fibreboard and PB: Particleboard.

The FE measurements in the different positions of the WBBs over a 3 hour period including the distance of mean to limit value (0,10 ppm) are demonstrated in Table 4.

Figure 2.a/b Climatic test cabinet and Multi-RAE Multiple gas analyzer

Table 3. Results of the variables' reliability analysis

Table 4. FE for different boardpositions and distance to limit ≤0.1 ppm

| P.o. orado | | Hours ppm | | | Distance to li | mit ≤ 0.1 ppm |
|------------|--------|-----------|--------|--------|----------------|---------------|
| Boards | 1 | 2 | 3 | Mean | ppm | % |
| MDF whole | 0.2217 | 0.2483 | 0.2663 | 0.2454 | 0.1454 | 145.4 |
| MDF edge | 0.1567 | 0.1833 | 0.2021 | 0.1807 | 0.0807 | 80.7 |
| MDF centre | 0.2867 | 0.3133 | 0.3306 | 0.3102 | 0.2102 | 210.2 |
| PB whole | 0.2218 | 0.2540 | 0.2732 | 0.2497 | 0.1497 | 149.7 |
| PB edge | 0.0576 | 0.0947 | 0.1103 | 0.0875 | -0.0125 | -12.5 |
| PB centre | 0.3861 | 0.4133 | 0.4361 | 0.4119 | 0.3119 | 311.9 |

Notes: MDF: Medium Density Fibreboard, PB: Particleboard, Edge: Measurement of the samples on the edge of the PB/MDF, Centre: Measurement of the samples on the middle of the PB/MDF.

According to the results given in Table 4, the release of FE from the edges of the boards is less than the release from the middle parts in both MDF and PB. The differences for the FE in the different positions of the boards were tested with ANOVA. In the analysis results in Table 5, prominent differences between the variables including the measurement results of the FE at different positions of the boards were determined to be statistically important at the p<0.001 level for all items related to the research scale.

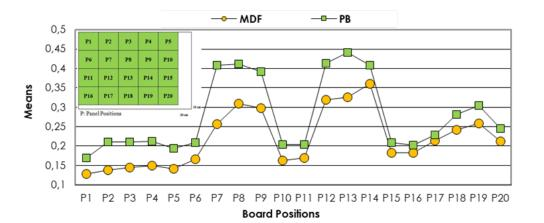
| FE in D | Different Positions of Boards | Sum of Squares | df | Mean Squares | F | Sig. | Results |
|----------------------|----------------------------------|-------------------|-----|-----------------|--------|--------|-----------|
| | Between groups | 0.105 | 1 | 0.105 | 14.591 | 0.000* | P < 0.001 |
| 1 st hour | Within groups | 0.849 | 118 | 0.007 | | | |
| | Total | 0.954 | 119 | | | | ••••• |
| 2 nd hour | Between groups | 0.103 | 1 | 0.103 | 15.005 | 0.000* | P < 0.001 |
| | Within groups | 0.812 | 118 | 0.007 | | •••••• | ••••• |
| | Total | 0.915 | 119 | | | | |
| 3 rd hour | Between groups | 0.116 | 1 | 0.116 | 16.230 | 0.000* | P < 0.001 |
| | Within groups | 0.843 | 118 | 0.007 | | • | ••••• |
| | Total | 0.958 | 119 | | | • | ••••• |

Note: * a: 0.001 is the level of significance.

The differences between the values of FE depending on the different positions of the boards are illustrated in Figure 3. It can be observed that the PB releases more FE than the MDF with the passing of time for each variable. According to this result, the hypothesis put forward in H1 is supported. This finding indicates that the cellular structure of the fibres used in MDF may be due to the more deformation of the cellular structure of the fibres used in PB. On the other hand, the higher FE content of PB may be related to panel density when compared to MDF. This result may be related to the higher FE content panel density of PB in comparison to MDF. The most significant result is that the samples of P7, 8 and 9 and P12, 13 and 14 in the board's centre, released more FE than P1-6, P10-11 and P15-20, which are placed at board's edge.

According to the results, it is possible to say that less FE is released from the experimental samples cut from the edge parts of both boards than the middle part. At the end, the differences between the different positions on the boards have a critical impact on the values of the FE. This shows that less FE is released from the edges of the untreated (uncut) board compared to the middle portions. These results indicate that the hypothesis advanced in H2 is supported.

 Table 5. Analysis results of the variables regarding FE in the different positions of the boards (MDF and PB)



The differences between the FE values according to the different positions of the MDFs were tested with ANOVA. In the analysis results in Table 6, prominent differences between the variables including the measurement results of the FE in the different board positions were determined to be statistically important at a level of p < 0.001 level for all the items (1st, 2nd and 3rd hours) related to the scale.

| | MDF Board | Sum of Squares | df | Mean Squares | F | Sig. | Results |
|----------------------|----------------|-------------------|----|-----------------|---------|--------|-----------|
| | Between groups | 0.316 | 19 | 0.017 | 195.677 | 0.000* | P < 0.001 |
| 1 st hour | Within groups | 0.003 | 40 | 0.000 | | | |
| | Total | 0.319 | 59 | | | | |
| 2 nd hour | Between groups | 0.285 | 19 | 0.015 | 143.007 | 0.000* | P < 0.001 |
| | Within groups | 0.004 | 40 | 0.000 | | | ••••• |
| | Total | 0.289 | 59 | | | | |
| | Between groups | 0.311 | 19 | 0.016 | 77.098 | 0.000* | P < 0.001 |
| 3 rd hour | Within groups | 0.008 | 40 | 0.000 | | | |
| | Total | 0.319 | 59 | | | | |

Note: * a: 0.001 is the level of significance.

The differences between the FE values depending on the different positions of the MDF are illustrated in Figure 4. As seen, the experimental samples cut from the edge parts of the MDF releases more FE than the experimental samples from the middle part in time. Consequently, the changes between the different positions have an important effect on the FE values. Figure 4 clearly indicate the differences between the release of FE from edge and middle parts of MDF.

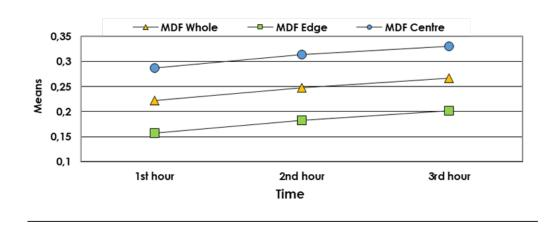


Figure 4. Impact of the different board positions on measurements (MDF)

Figure 3. Impact of the different board positions on measurements (MDF and PB)

Table 6. Analysis results ofthe variables regardingformaldehyde emission in thedifferent positions of the MDF

The differences between the values of FE according to the different positions of the PB were tested with ANOVA. In the analysis results in Table 7, prominent differences between the variables including the measurement results of the FE in the different board positions were determined to be statistically important at a level of p < 0.001 level for all the items (1st, 2nd and 3rd hours) related to the scale.

| | PB Board | Sum of Squares | df | Mean Squares | F | Sig. | Results |
|----------------------|----------------|-------------------|----|-----------------|---|--------|-----------|
| | Between groups | 0.528 | 19 | 0.028 | 475.994 | 0.000* | P < 0.001 |
| 1 st hour | Within groups | 0.002 | 40 | 0.000 | | | |
| | Total | 0.530 | 59 | | | | |
| | Between groups | 0.520 | 19 | 0.027 | 432.093 | 0.000* | P < 0.001 |
| 2 nd hour | Within groups | 0.003 | 40 | 0.000 | | | •••••• |
| | Total | 0.522 | 59 | | | | |
| | Between groups | 0.520 | 19 | 0.027 | 304.011 | 0.000* | P < 0.001 |
| 3 rd hour | Within groups | 0.004 | 40 | 0.000 | ••••••••••••••••••••••••••••••••••••••• | •••••• | ••••• |
| | Total | 0.523 | 59 | | ••••••••••••••••••••••••••••••••••••••• | •••••• | ••••• |

 Table 7. Analysis results of the variables regarding formaldehyde emission in the different positions of the PB

Note: * a: 0.001 is the level of significance.

The differences between the FE values depending on the different positions of the PB are illustrated in Figure 5. As shown, for each variable according to the time, the experimental samples cut from the edge parts of the PB releases more FE than the experimental samples from the middle part. As a result, the differences between the positions have an important effect on the FE values. Figure 5 clearly indicates the differences between the release of FE from edge and middle parts of PB.

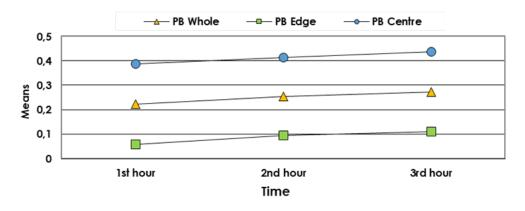


Figure 5. Impact of the different board positions on measurements (PB)

The results provided in Table 6 and 7 show that the hypothesis put forward in H3 is supported.

CONCLUSIONS AND SUGGESTIONS

The results of this research yields that the cut parts from the wood-based boards (WBBs) is significant in terms of the formaldehyde emission (FE) because of the place overall position of the boards. Following are some possible conclusions:

• The highest FE value (0.4119 ppm) was determined in the samples taken from the centre, while the lowest FE value (0.0875) was obtained from the samples taken from the particleboard (PB) edges.

• The highest FE value (0.3012 ppm) was obtained from the samples taken from the centre, the lowest FE value (0.1807 ppm) was obtained from the samples

taken from the edges of medium density fibreboard (MDF).

- The PBs have a higher environmental effect (0.2497 ppm) than the MDFs (0.2454 ppm).

• While the farthest value to the limit values (0.10 ppm) was 311% for the central samples of PB, the closest value was determined as -12.5% for the edge samples of PB.

• Based on these results;

• By keeping the parts to be cut from the edges of the boards waiting for less time, they can be assembled more quickly.

• The parts to be cut from the inner parts of the boards can be waited for a while until the formaldehyde emission reaches the limit values before production and assembly, and then processing can be started.

In the selection of WBBs and complementary elements, which are widely used in various design projects in the building and furniture industry, their possible negative effects on humans and the environment must be considered. It should be noted that the ratio of organic chemicals in these panels should not exceed the limit values published by the World Health Organization. To reduce the gas emission in indoor environments, it is strongly recommended to wait for a certain period of time after the panels are cut in the manufacture of panel furniture, and then it is recommended to start the processes such as veneer covering coating and edge banding etc. (Cinar et al., 2018). In the short term, it can be expected that the concept of green design will be more prominent in project solutions, as it is now with universal design. Consequently, more research on the impact of some design decisions regarding product and environmental quality should be conducted, and future work in this area should be encouraged.

Conflict of Interest

No conflict of interest was declared by the authors.

Authors' Contributions

The authors contributed equally to the study.

Financial Disclosure

The authors declared that this study has received no financial support.

Ethics Committee Approval

Ethics committee approval was not required for this article.

Legal Public/Private Permissions

In this research, the necessary permissions were obtained from the relevant participants (individuals, institutions, and organizations) during the survey and in-depth interviews.

REFERENCES

Aghakhani, M., Enayati, S. H. Nadalizadeh, H. and Pirayesh, H. (2013). The potential for using the sycamore (*Platus orientalis*) leaves in manufacturing particleboard. *International Journal of Environmental Science and Technology*, 11(2), 417-422. <u>https://doi.org/10.1007/s13762-013-0327-8</u>

Akkuş, M., Akbulut, T. and Candan, Z. (2021). Formaldehyde emission, combustion behavior, and artificial weathering characteristics of electrostatic powder coated wood composite panels. *Journal of Wood Material Science & Engineering*, Received 14 Sep 2020, Accepted 06 Mar 2021, Published online: 16 Mar 2021. <u>https://doi.org/10.1080/17480272.2021.1901142</u>

Antov, P., Savov, V., Mantanis. G. and Neykov, N. (2021). Medium-density fibreboards bonded with phenol-formaldehyde resin and calcium lignosulfonate as an eco-friendly additive. *Journal of Wood Material Science & Engineering*, 16:1, 42-48, https://doi.org/10.1080/17480272.2020.1751279

Benotto, E., Becker, M. and Welfring, J. (2009). Life cycle assessment of oriented strand boards (OSB): From process innovation to eco-design, *Environmental Science Technology Journal*. 43(15), 6003-6009. <u>https://doi.org/10.1021/es900707u</u>

Brockmann, C. M., Sheldon, L. S. Whitaker, D. A. and Baskir, J. N. (1998). The Application of Pollution Prevention Techniques to Reduce Indoor Air Emissions from Engineered Wood Products (Report No. EPA-600/R-98-146). Environmental Protection Agency, Washington, DC.

Chuck, W.F.Y. and Jeong, T.K. (2012). Long-term impact of formaldehyde and voc emissions from wood-based products on indoor environments; and issues with recycled products. *Indoor Built Environment* 21;1:137–149.

Cinar, H., Yasemin, O. and Yıldırım K. (2018). Effects of Surface Veneering, Edge Banding, Drilling Holes for Handles and Hinges of Wood Based Boards on Formaldehyde Emission. *Forest Products Journal*: 2018, Vol. 68, No. 3, pp. 264-271.

Cinar, H. (2005). Eco design and furniture: Environmental impacts of woodbased panels, surface and edge finishes. *Forest Products Journal* 55(11), 27-33.

Cinar, H. (2018). Effects of temperature and thickness of wood based boards on formaldehyde emission. *Wood Research*. 63(5):895–908.

Cinar, H., and Erdogdu, M. (2018). Eco-Design: Effects of Thickness and Time in Service for Wood Based Boards on Formaldehyde Emission. *Forest Products Journal*. 68 (4), 405-413. <u>https://doi.org/10.13073/FPJ-D-17-00027</u>

Climatic Test Cabinet. (2012). NÜVE Industrial Materials for production and Trade IC. Model TK 600 (W). Volume 600 Lt. Max. Temp. -10/60°C. Ankara, Turkey.

Cronbach, L. J. (1951). Coefficient alpha and the internal structure of tests, Psychometrika, 16(3), 297-334. <u>https://doi.org/10.1007/BF02310555</u>

EN 13986. (2015). Wood-based panels for use in construction-Characteristics, evaluation of conformity and marking. European Standard.

Funk, M., Rupert Wimmer, R., Adamopoulos, S. (2017). Diatomaceous earth as an inorganic additive to reduce formaldehyde emissions from particleboards. Wood Material Science & Engineering, 2017 Vol. 12, No. 2, 92–97, <u>http://dx.doi.org/10.1080/17480272.2015.1040066</u>

Goedkoop, M. and Spriensma, R. (2000). The Eco-Indicator 99-A Damage Oriented MethodfFor Life Cycle Impact Assessment (Methodology report). Product Ecology Consultants B. V., Amersfoort, Netherlands.

González-García S., Feijoo, G., Widsten, P., Kandelbauer, A. and Moreira, M. T. (2009). Environmental performance assessment of hardboard manufacture. *International Journal of Life Cycle Assessment* 14(5), 456-466. <u>https://doi.org/10.1007/s11367-009-0099-z</u>

Gonzalez-Garcia, S., Feijoo, G., Heathcote, C., Kandelbauer, A. and Moreira M. T. (2011). Environmental assessment of green hardboard production coupled with a laccase activated system. *Journal of Cleaner Production* 19 (5), 445-453. https://doi.org/10.1016/j.jclepro.2010.10.016 H'ng, P. S., Lee, S. H., and Lum, W. C. (2012). Effect of post heat treatment on dimensional stability bonded particleboard, *Asian Journal of Applied Sciences*. 5(5), 299-306. <u>https://doi.org/10.3923/ajaps.2012.299.306</u>

Isaksson, M., Zimerson, E. and Bruze, M. (1999). Occupational dermatosis in composite production. *Journal of Occupational and Environmental Medicine* 41(4), 261-266.

Khanjanzadeh, H., Pirayesh, H. and Sepahvand, S. (2014). Influence of walnut shell as filler on mechanical and physical properties of MDF improved by nano-SiO₂, Journal of the Indian Academy of Wood Science. 11(1), 15-20. <u>https://doi.org/10.1007/s13196-014-0111-5</u>

Kim, S. and Kim, H. J. (2005). Comparison of standard methods and gas chromatography method in determination of formaldehyde emission from MDF bonded with formaldehyde-based resins. *Bioresource Technology* 96(13), 1457-1464. <u>https://doi.org/10.1016/j.biortech.2004.12.003</u>

Klepeis, N.E., Nelson, W.C., Ott, W.R., Robinson, J.P., Tsang, A.M., Switzer, P., Behar, J.V., Hern, S.C. and Engelmann, W.H. (2000). The National Human Activity Pattern Survey (NHAPS): a resource for assessing exposure to environmental pollutants. *Journal of Exposure Analysis and Environmental Epidemiology*, 11 (3), pp. 231-252.

Kouchaki-Penchah H., Sharifi, M. Mousazadeh, H. and Zarea-Hosseinabadi, H. (2016). Gate to gate life cycle assessment of flat pressed particleboard production in Islamic Republic of Iran. *Journal of Cleaner Production* 112 (Part 1), 343-350. <u>https://doi.org/10.1016/j.jclepro.2015.07.056</u>

Landrigan, P.J., Fuller, R., Acosta, N.J.R., Adeyi, O., Arnold, R., et al. (2017). The Lancet Commission on pollution and health. *Lancet* 391 (10119), 462d pr.

Latorraca, J.V.D.F., Teixeira, D.E. and Batista, D.C. (2009). Overlay of Eucalyptus urophylla cement-bonded particleboard for application as flooring panels. Forest Prod. J. 59 (6), 65-71.

Luo X. X., Zhang, Y. P., Wang, X. K., Qian, K., and Zhao, R. Y. (2005). Influence of temperature on formaldehyde emission parameters of dry building materials. *Atmospheric Environment* 41(15): 3203-3216. <u>https://doi.org/10.1016/j.atmosenv.2006.10.081</u>

Nakano, K., Ando, K. Takigawa, M. and Hattori, N. (2018). Life cycle assessment of wood-based boards produced in Japan and impact of formaldehyde emissions during the use stage. *The International Journal of Life Cycle Assessment* 23(4), 957-969. <u>https://doi.org/10.1007/s11367-017-1343-6</u>

Oliveira, S. L., Freire, T. P., Mendes, L. M. and Mendes, R. F. (2017). The effect of post-heat treatment in MDF boards. *Material Research* 20(1): 183-190. <u>https://doi.org/10.1590/1980-5373-MR-2016-0259</u>

Panayides, P. (2013). Coefficient Alpha: Interpret with caution. *Europe's Journal* of *Psychology* 9 (4), 687-696. <u>https://doi.org/10.5964/ejop.v9i4.653</u>

Park, B. D. and Kim, J. W. (2008). Dynamic mechanical analysis of ureaformaldehyde resin adhesives with different formaldehyde-to-urea molar ratios. *Journal of Applied Polymer Science* 108(3), 2045-2051. <u>https://doi.org/10.1002/</u> <u>app.27595</u>

Pearson, D. (1994). The Natural House Book: Creating a healthy, harmonious and ecologically sound home. Conran Octopus Ltd. London, UK.

Raffael, E. (2006). Volatile organic compounds and formaldehyde in nature, wood and wood based panels. *Holz als Roh-und Werkstoff* 64(2), 144-149. <u>https://doi.org/10.1007/s00107-005-0061-0</u>

Rivela, B., Hospido, A. Moreira, T. and Feijoo, G. (2006). Life cycle inventory of particleboard: a case study in the wood sector. *International Journal of Life Cycle Assessment* 11(2), 106-113. <u>https://doi.org/10.1065/lca2005.05.206</u>

Rivela, B., Moreira, M. T. and Feijoo, G. (2007). Life cycle inventory of medium density fiberboard. *International Journal of Life Cycle Assessment* 12(3), 143-150. <u>https://doi.org/10.1065/lca2006.12.290</u>

Salem, M. Z. M. and Böhm, M. (2013). Understanding of formaldehyde emission from solid wood: An overview. *BioResources* 8 (3), 4775-4790. <u>https://doi.org/10.15376/biores.8.3.4775-4790</u>

Saravia-Cortez, A.M., Herva, M., García-Diéguez, C. and Roca, E. (2013). Assessing environmental sustainability of particleboard production process by ecological footprint. *Journal of Cleaner Production* 52, 301-308. <u>https://doi.org/10.1016/j.jclepro.2013.02.006</u>

Schafer M., and Roffael, E. (2000). On the formaldehyde release of wood. *Holz Roh-Werkst* 58:259-264.

Salthammer, T., Mentese, S. and Marutzky, R. (2010). Formaldehyde in the indoor environment. *Chem. Rev.* 110 (4), 2536v. 110.

Shalbafan, A., Tackmann, O. and Welling, J. (2016). Using of expandable fillers to produce low density particleboard. *Eur. J. Wood Wood Prod.* 74 (1), 15.

Silva, D.A.L., Lahr, F.A.R. and Pavan, a.L.R. (2014). Do wood-based boards made with agro-industrial residues provide environmentally benign alternatives? An LCA case study of sugarcane bagasse addition to particle board manufacturing. International Journal of Life Cycle Assessment 19 (10), 1767-1778. <u>https://doi.org/10.1007/s11367-014-0776-4</u>

Silva, D.A.L., Lahr, F.A.R., Garcia, R. P., Freire, F.M.C.S. and Ometto, A.R. (2013). Life cycle assessment of medium density particleboard (MDP) produced in Brazil. International Journal of Life Cycle Assessment 18(7), 1404-1411. <u>https://doi.org/10.1007/s11367-013-0583-3</u>.

Tang, X. J., Bai, Y. Duong, A. Smith, M.T., Li, L. and Zhang, L. (2009). Formaldehyde in China: production, consumption, exposure levels, and health effects. *Environment International* 36 (8), 1210-1224. <u>https://doi.org/10.1016/j.envint.2009.06.002</u>

Trianoski, R., Iwakiri, S., Machado, L. and Rosa, T.S.d. (2017). Feasibility of Cordia trichotoma (Vell.) wood and its by-products for particleboard manufacturing. *J. Sustain. Forest.* 36 (8), 833-839

TS 2471. (2005). Wood - determination of moisture content for physical and mechanical tests. Turkish Standards Institute, Ankara, Turkey.

TS EN 312. (2005). Particleboards- Specifications- Part 3: Requirements for boards for interior fitments (including furniture) for use in dry conditions. Turkish Standards Institute, Ankara, Turkey.

TS EN 326-1. (1999). Wood based panels, Sampling, cutting and inspection. Part 1. Sampling test pices and expression of test results. Turkish Standards Institute, Ankara, 1-12.

TS EN 622-5. (2008). "Fiberboards - Specifications - Part 5: Requirements for dry process boards (MDF), Turkish Standards Institute, Ankara, Turkey.

TS EN 717-1. (2006). Wood-based panels - Determination of formaldehyde release - Part 1: Formaldehyde emission by the chamber method, Turkish Standards Institute, Ankara, Turkey.

USEPA. (1998). Emission factor documentation for AP-42 - Section 10.6.3: Medium density fiberboard manufacturing. MRI Project 4945. Environmental Protection Agency, Washington D. C., U.S.

USEPA. (2001). Emission factor documentation for AP-4 - Section 10.6.2: Particleboard manufacturing. Environmental Protection Agency, Washington, DC. U.S.

Wilson, J. (2010). Life-cycle inventory of medium density fiberboard in terms of resources, emissions, energy and carbon, Wood and Fiber Science: Journal of the Society of Wood Science and Technology 42, 107-124. DOI:<u>https://wfs.swst.org/index.php/wfs/article/view/1349/1349</u>

WHO (2014). Health and the environment: addressing the health impact of air pollution. J.Chem. Phys. 19 (11), 1345–1351.

Yildirim, K. (2013), Bitkilerin iç mekân kirleticileri üzerindeki etkileri (The effects of plants on interior space pollutants), *İçmimar Dergisi*, Vol. 28, pp. 107-115 (in Turkish).

Zhongkai, H., Zhang, Y. and Wei, W. (2012). Formaldehyde and VOC emissions at different manufacturing stages of wood-based panels, *Building and Environment* 47, 197-204. <u>https://doi.org/10.1016/j.buildenv.2011.07.023</u>

Zhang, J., Song, F., Tao, J., Zhang, Z. and Shi, Q.S. (2018). Research Progress on Formaldehyde Emission of Wood-Based Panel, International Journal of Polymer Science, Vol. 2018, pp1-8. <u>https://doi.org/10.1155/2018/9349721</u>

Zhangcan H., Jianyin X., Kazukiyo K. and Wenhao C. (2019). An improved mechanism-based model for predicting the long-term formaldehyde emissions from composite wood products with exposed edges and seams, *Environment International*, 132, 2-10. <u>https://doi.org/10.1016/j.envint.2019.105086</u>

Zhuge, Y., Qian, H., Zheng, X.H., Huang, C., Zhang, Y.P. and Zhang, M. (2018). Residential risk factors for childhood pneumonia: a cross-sectional study in eight cities of China. *Journal of Environment International*. 116, 83-91.

BIOGRAPHY OF AUTHORS

Kemal Yıldırım, PhD, is presently employed as a Professor at the Gazi University in Ankara, Türkiye. Prof. Yıldırım has written over 150 national and international scientific articles in the field of furniture and interior design. His research field consists of environmental psychology, design psychology, colour design, spatial planning, perception and interior space analysis. In addition, there are more than 20 national and international design awards in the field of furniture design.

Hamza Çınar, PhD, is presently employed as a Professor at the Gazi University in Ankara, Türkiye. Prof. Çınar has written numerous national and international scientific articles in the field of furniture design and production. His research area consists of material design, eco design, sustainable environment, recycling, design management, design philosophy, disability, business process analysis. He did his master's thesis on the disabled and his doctoral thesis on design management in England. Haldun Ender Erdem, MSc, is presently employed as a Lecturer at the Kırıkkale University in Ankara, Türkiye. He completed his undergraduate education at Hacettepe University, Department of Woodworking Industrial Engineering in 1996. Afterwards, he graduated from a master's degree in the furniture and decoration at Gazi University in Ankara, Turkey. He is currently doing his PhD in the same department. His research field consists of furniture design, eco design and material sciences.

104